SMD High Frequency Power Inductor

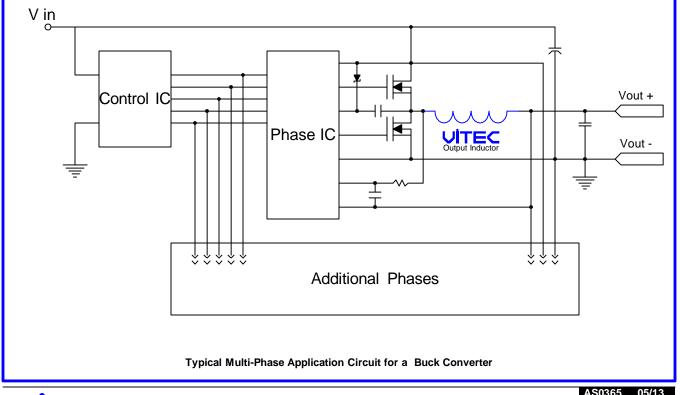
Designed for VRD & VRM 10.x & 11.x Applications

FEATURES

- Recommended for use with all major Voltage Regulator ICs
- High Current handling capability in the smallest footprint & profile
- Up to 2MHz operating frequency
- Extended operating temperature range: -40°C to 125°C
- Robust SMD package capable of handling the most aggressive SMT assembly process
- RoHS compliant component

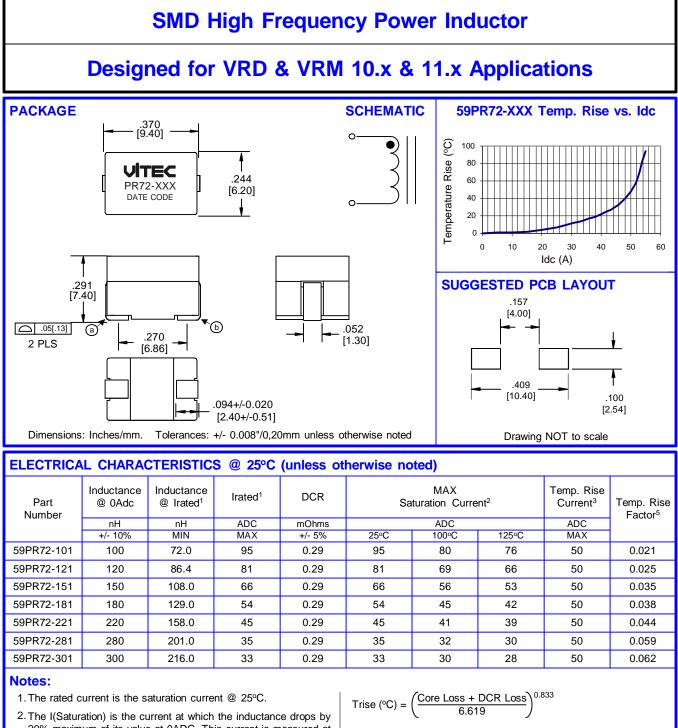
APPLICATIONS

- VRD and VRM 10.x and 11.x based designs
- Multi-Phase Voltage regulator designs
- Server, Desktop, PDA, Graphics cards, Notebook computers, DDR, telecom switches and routers
- DC-DC converters, Battery powered devices, high current power supplies
- High Current NPUs in networking equipment
- Point-of-load Modules
- DCR Sensing









- 20% maximum of its value at 0ADC. This current is measured at the stated ambient environment and by applying a short duration pulse current to the component, minimizing the self-heating effects.
- 3. The I (Temp. Rise) is the current at which the temperature of the part increases by a maximum of 50°C. This test is performed with the part mounted on a PCB with traces having 1.7 times the cross sectional area of the copper leads and applying the DC current for a minimum of 30 minutes.
- 4. Inductance is measured at 100 KHz and 1.0 Vrms.
- 5. DCR is measured at point (a) to point (b)
- 6. Temperature Rise can be estimated using the following formulas:

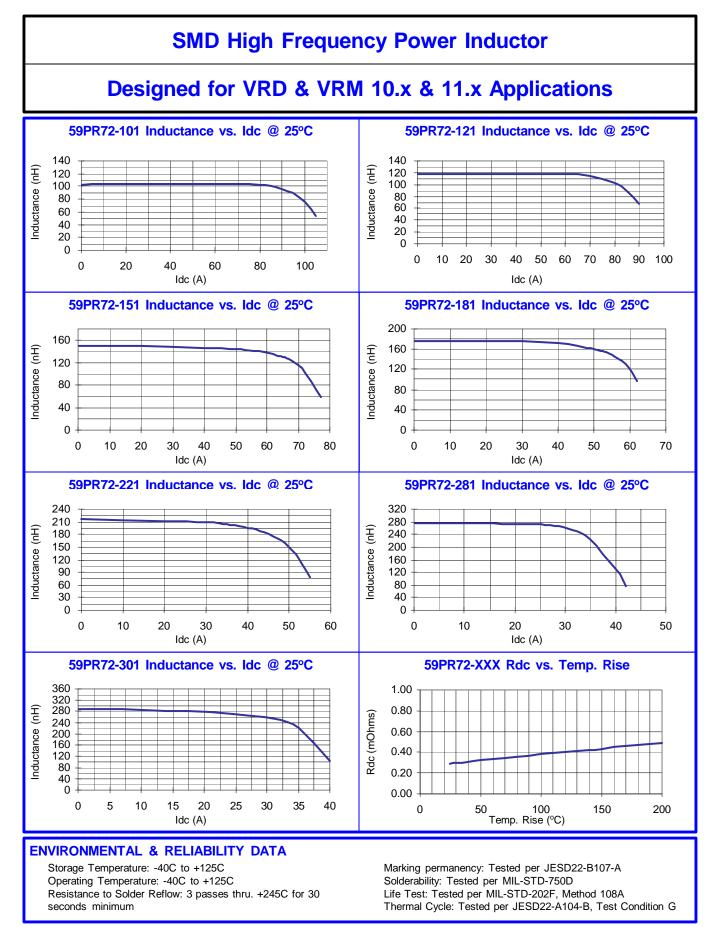
DCR Loss (mW) = $\left(Idc^2 + \left(\frac{\Delta I}{2} \right)^2 \right) x$ TYP DCR (mOhms)

Core Loss (mW) = 0.00418 x (F)^{1.62} x (Temp. Rise factor $x \Delta I$)^{2.95}

IDC = DC output current (ADC)

F = Switching frequency (kHz)

 \triangle I = Delta I across the inductor (Amps)

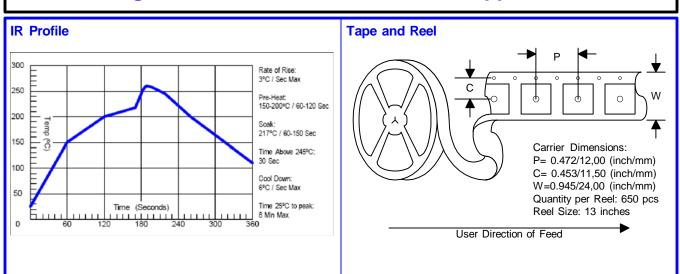


VITEC

AS0365 05/13 Vitec Electronics Corporation www.VitecCorp.com

SMD High Frequency Power Inductor

Designed for VRD & VRM 10.x & 11.x Applications



ABOUT US

Vitec Electronics Corporation, founded in 1986, is a worldwide leader in the design, manufacture and sale of magnetic solutions. Vitec's market focus includes the power, power conditioning, telecom, networking, communications and computing. Vitec has also established strong alliances with chip manufacturers whereby magnetic solutions are designed in conjunction with unique silicon requirements and are offered as reference designs by the chip companies.

With its Corporate Headquarters and Research & Development center located in Carlsbad, California, and its state of the art manufacturing facility and material sourcing in China, Vitec is uniquely positioned to supply the latest technology at the lowest cost. Vitec offers both standard and custom product design capabilities with all of its facilities being ISO certified.

QUALITY POLICY

Vitec will provide products and services that meet or exceed our Customer's requirements, conform to company policies and standards, and exhibit continuously improving levels of Quality.

COMMITMENT

VITEC Electronics empowers each of its employees by providing a business environment that encourages a commitment to excellence, a sense of ownership and personal accountability to all Vitec Customers.

Competitive Pricing, Quality Products, and On Time Deliveries are expected from today's World Class Magnetics Suppliers. The high standards of today's customer are strengthening the dedication and commitment of VITEC Electronics to provide Total Customer Service.

CONTACT US



VITEC ELECTRONICS CORPORATION 6213 El Camino Real Carlsbad, CA 92009 U.S.A.

TEL: +1 (760) 918-8831 FAX: +1 (760) 918-8840



SHANGHAI VITEC ELECTRONICS CO., LTD. 3369 He Chuan Road Min Hang District, Shanghai, 201103 China

TEL: +86 (21) 6446-4828 FAX: +86 (21) 6446-4865



AS0365 05/13 Vitec Electronics Corporation www.VitecCorp.com